Product Insert

101.126-12 – including *Taq* polymerase, IFU-01 101.126-12u – without *Taq* polymerase, IFU-02 Visit <u>www.caredx.com</u> for "Instructions for Use" (IFU)

Lot No.: **2R0**

Lot-specific information Olerup SSP® DRB1*16

Product number:	101.126-12 – including <i>Taq</i> polymerase 101.126-12u – without <i>Taq</i> polymerase
Lot number:	2R0
Expiry date:	2026-09-01
Number of tests:	12
Number of wells per test:	15+1
Storage - pre-aliquoted primers:	dark, between -15°C and -25°C
- PCR Master Mix:	between -15°C and -25°C
- Adhesive PCR seals	RT

This Product Description is only valid for Lot No. 2R0.

Complete product documentation consists of generic Instructions for Use (IFU), lot specific Product Insert, Worksheet and Certificate.

CHANGES COMPARED TO THE PREVIOUS OLERUP SSP® DRB1*16 Lot (7L3)

- The product documentation has been updated for new alleles of IMGT 3.49.0.
- The kit resolution focuses on common and well documented (CWD) alleles¹.

¹As described in section Uniquely Identified Alleles.

The DRB1*16 primer set, specificity and interpretation tables have been updated for the DRB1 alleles described since the previous *Olerup* SSP[®] DRB1*16 lot was made (Lot No. 7L3).

The primers of the wells detailed below have been exchanged, added or modified compared to the previous lot (Lot No. 7L3).

Well	5'-primer	3'-primer	rationale
3	Modified	-	5'-primer modified for improved HLA-specific amplification.
4	Modified	-	5'-primer modified for improved HLA-specific amplification.
6	Modified	-	5'-primer modified for improved HLA-specific amplification.
8	Modified	-	5'-primer modified for improved HLA-specific amplification.
9	Modified	-	5'-primer modified for improved HLA-specific amplification.
13	Modified	-	5'-primer modified for improved HLA-specific amplification.

¹S. J. Mack, P. Cano, J. A. Hollenbach et al. Common and well-documented HLA alleles: 2012 update to the CWD catalogue. Tissue Antigens, 2013, 81, 194–203

0197 For *In Vitro* Diagnostic Use MA123 v02 SSP PI Template Date: September 2022, Rev. No: 00

Product Insert

101.126-12 – including *Taq* **polymerase**, IFU-01 **101.126-12u – without** *Taq* **polymerase**, IFU-02 Visit <u>www.caredx.com</u> for "Instructions for Use" (IFU)

Lot No.: 2R0

Lot-specific information

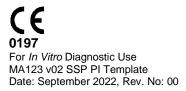
Well **16** contains <u>Negative Control primer pairs</u>, that will amplify the majority of the *Olerup* SSP[®] HLA Class I, DRB, DQB1, DPB1 and DQA1 amplicons as well as all the amplicons generated by the control primer pairs matching the human growth hormone gene.

HLA-specific PCR product sizes range from 75 to 200 base pairs. The PCR product generated by the positive control primer pair is 200 base pairs.

Length of PCR	105	200	105	80	75	80	85
product							
5'-primer ¹	164	340	440	45	45	43	36
• •	^{5'} -CAC ^{3'}	^{5'} -Agg ^{3'}	^{5'} -TTA3'	^{5'} -Tgg ^{3'}	^{5'} -Tgg ^{3'}	^{5'} -Tgg ^{3'}	^{5'} -TAC ^{3'}
							36
							^{5'} -TAT ^{3'}
3'-primer ²	231	2 nd I	507	59	58	57	47
- I	^{5'} -TgC ^{3'}	^{5'} -AAA ^{3'}	⁵ '-TTg ^{3'}	^{5'} -CTC ^{3'}	^{5'} -ggC ^{3'}	^{5'} -CTC ^{3'}	^{5'} -ACA ^{3'}
							48
							^{5'} -gCA ^{3'}
							48
							^{5'} -gCC ^{3'}
							52
a .1.							^{5′} -TgT ^{3′}
A*	+	÷	+				
B*	+	÷	+				
C*	+	+	+				
DRB1				+	+		
DRB3				+	+		
DRB5				+			
DQB1					+		
DPB1						+	
DQA1							+

¹The nucleotide position for HLA class I genes and the codon for HLA class II genes, in the 2nd or 3rd exon, matching the specificity-determining 3'-end of the primer is given. Nucleotide and codon numbering as on the <u>www.ebi.ac.uk/imgt/hla</u> web site. The sequence of the 3 terminal nucleotides of the primer is given.

²The nucleotide position for HLA class I genes and the codon for HLA class II genes, in the 2nd or 3rd exon or the 2nd intron, matching the specificity-determining 3'-end of the primer is given in the anti-sense direction. Nucleotide and codon numbering as on the <u>www.ebi.ac.uk/imgt/hla</u> web site. The sequence of the 3 terminal nucleotides of the primer is given.



Product Insert

101.126-12 – including *Taq* **polymerase**, IFU-01 **101.126-12u – without** *Taq* **polymerase**, IFU-02

Lot No.: **2R0**

Visit <u>www.caredx.com</u> for "Instructions for Use" (IFU)

Lot-specific information PRODUCT DESCRIPTION

DRB1*16 SSP subtyping

CONTENT

The primer set contains 5'- and 3'-primers for identifying the DRB1*16:01 to DRB1*16:73 alleles.

PLATE LAYOUT

Each test consists of 16 PCR reactions in a 16 well cut PCR plate.

1	2	3	4	5	6	7	8
9	10	11	12	13	14	15	NC

The 16 well cut PCR plate is marked with 'DRB1*16' in silver/gray ink.

Well No. 1 is marked with the Lot No. '2R0'.

Wells 1 to 15 – DRB1*16 high resolution primers.

Well 16 – Negative Control (NC).

A faint row of numbers is seen between wells 1 and 2 or wells 7 and 8 of the PCR trays. These stem from the manufacture of the trays, and should be disregarded. The PCR plates are covered with a PCR-compatible foil.

Please note: When removing each 16 well PCR plate, make sure that the remaining plates stay covered. Use a scalpel or a similar instrument to carefully cut the foil between the plates.

INTERPRETATION


Due to the sharing of sequence motifs between DRB1 alleles non-DRB1*16 alleles will be amplified by some primer mixes. For further details see Specificity Table.

UNIQUELY IDENTIFIED ALLELES

All the DRB1*16 alleles, i.e. **DRB1*16:01 to DRB1*16:73**, recognized by the HLA Nomenclature Committee in July 2022^{1,2} will be amplified by the primers in the DRB1*16 subtyping kit.

The DRB1*16 kit enables separation of the confirmed DRB1*16 alleles as listed in the IMGT/HLA database 3.33.0. An HLA allele is listed as confirmed by IMGT/HLA if it has been sequenced by more than a single laboratory or from multiple sources. Current allele confirmation status for DRB1*16 alleles is listed below.

The DRB1*16 kit also enables identification of many null and alternatively expressed alleles.



Product Insert

101.126-12 – including *Taq* polymerase, IFU-01 101.126-12u – without *Taq* polymerase, IFU-02 Visit <u>www.caredx.com</u> for "Instructions for Use" (IFU)

Lot No.: **2R0**

Lot-specific information

The following DRB1*16 alleles can be distinguished by the different sizes of the HLA-specific PCR product:

Alleles	Primer mix
DRB1*16:03, 16:30	4

¹DRB1 alleles listed on the IMGT/HLA web page 2022-July-12, release 3.49.0, <u>www.ebi.ac.uk/imgt/hla</u>. ²Alleles that have been deleted from or renamed in the official WHO HLA Nomenclature up to and including the last IMGT/HLA database release can be retrieved from web page <u>http://hla.alleles.org/alleles/deleted.html</u>.

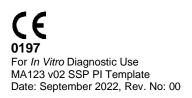
ALLELE CONFIRMATION STATUS

Allele	Status ¹	Allele	Status ¹	Allele	Status ¹
DRB1*16:01:01	Confirmed	DRB1*16:09:01	Confirmed	DRB1*16:37	Confirmed
DRB1*16:01:02	Unconfirmed	DRB1*16:09:02	Unconfirmed	DRB1*16:38:01	Unconfirmed
DRB1*16:01:03	Unconfirmed	DRB1*16:10:01	Confirmed	DRB1*16:38:02	Confirmed
DRB1*16:01:04	Unconfirmed	DRB1*16:10:02	Confirmed	DRB1*16:39	Unconfirmed
DRB1*16:01:05	Confirmed	DRB1*16:11	Unconfirmed	DRB1*16:40	Unconfirmed
DRB1*16:01:06	Unconfirmed	DRB1*16:12	Confirmed	DRB1*16:41N	Confirmed
DRB1*16:01:07	Confirmed	DRB1*16:13N	Unconfirmed	DRB1*16:42	Unconfirmed
DRB1*16:01:08	Confirmed	DRB1*16:14	Confirmed	DRB1*16:43	Unconfirmed
DRB1*16:01:09	Unconfirmed	DRB1*16:15	Confirmed	DRB1*16:44	Unconfirmed
DRB1*16:01:10	Confirmed	DRB1*16:16	Unconfirmed	DRB1*16:45	Unconfirmed
DRB1*16:01:11	Unconfirmed	DRB1*16:17	Unconfirmed	DRB1*16:46	Confirmed
DRB1*16:01:12	Unconfirmed	DRB1*16:18	Unconfirmed	DRB1*16:47	Unconfirmed
DRB1*16:01:13	Unconfirmed	DRB1*16:19	Unconfirmed	DRB1*16:48	Unconfirmed
DRB1*16:01:14	Unconfirmed	DRB1*16:20	Unconfirmed		
DRB1*16:02:01:01	Confirmed	DRB1*16:21N	Unconfirmed		
DRB1*16:02:01:02	Unconfirmed	DRB1*16:22	Unconfirmed		
DRB1*16:02:01:03	Unconfirmed	DRB1*16:23	Unconfirmed		
DRB1*16:02:02	Unconfirmed	DRB1*16:24	Unconfirmed		
DRB1*16:02:03	Unconfirmed	DRB1*16:25	Confirmed		
DRB1*16:02:04	Unconfirmed	DRB1*16:26	Unconfirmed		
DRB1*16:02:05	Unconfirmed	DRB1*16:27	Unconfirmed		
DRB1*16:02:06	Confirmed	DRB1*16:28	Unconfirmed		
DRB1*16:02:07	Unconfirmed	DRB1*16:29	Unconfirmed		
DRB1*16:03	Unconfirmed	DRB1*16:30	Confirmed		
DRB1*16:04:01	Confirmed	DRB1*16:31	Unconfirmed		
DRB1*16:04:02	Confirmed	DRB1*16:32	Unconfirmed		
DRB1*16:05:01	Confirmed	DRB1*16:33	Unconfirmed		
DRB1*16:05:02	Confirmed	DRB1*16:34	Unconfirmed		
DRB1*16:07	Confirmed	DRB1*16:35	Confirmed		
DRB1*16:08	Confirmed	DRB1*16:36	Unconfirmed		

¹Allele status "confirmed" or "unconfirmed" as listed on the IMGT/HLA web page 2018-July-11, release 3.33.0, <u>www.ebi.ac.uk/imgt/hla</u>.

RESOLUTION IN HOMO- AND HETEROZYGOTES

Results file with resolution in DRB1*16 homo- and heterozygotes is available upon request.



Visit <u>www.caredx.com</u> for "Instructions for Use" (IFU)

101.126-12 – including *Taq* **polymerase**, IFU-01 **101.126-12u – without** *Taq* **polymerase**, IFU-02

Lot No.: **2R0**

Lot-specific information

SPECIFICITY TABLE

DRB1*16 SSP subtyping

Specificities and sizes of the PCR products of the 15+1 primer mixes used for DRB1*16 SSP subtyping

Primer Mix	Size of spec. PCR product ¹	Size of control band ²	Amplified DRB1*16 alleles ³	Other amplified DRB1 alleles
1	260 bp	515 bp	*16:01:01:01- 16:05:02, 16:07- 16:11, 16:13N- 16:14, 16:16-16:22, 16:24-16:32, 16:35, 16:37, 16:39-16:52, 16:54-16:57, 16:59Q-16:65, 16:67, 16:69-16:73	*15:02:01:02-15:02:20, 15:08, 15:11:01-15:11:02, 15:14-15:15:03, 15:19, 15:26-15:27, 15:29- 15:31:02, 15:34, 15:38-15:39, 15:44, 15:47, 15:58, 15:60, 15:63, 15:68, 15:78, 15:80N, 15:99, 15:101, 15:103-15:105:02, 15:115N, 15:118-15:119, 15:122, 15:126, 15:131, 15:140, 15:149, 15:152, 15:154N-15:156, 15:159N, 15:161, 15:167, 15:179, 15:188:01:01-15:189, 15:194, 15:206
2	200 bp	515 bp	*16:02:01:01- 16:02:11, 16:10:01- 16:11, 16:14, 16:16-16:23, 16:29, 16:31, 16:35-16:39, 16:41N, 16:43, 16:46, 16:48, 16:50, 16:52-16:53, 16:57-16:58, 16:62N, 16:64- 16:65, 16:68, 16:70N	
35	210 bp	430 bp	*16:01:01:01- 16:01:18, 16:03- 16:04:02, 16:08- 16:09:02, 16:13N, 16:15, 16:24-16:25, 16:27-16:28, 16:30, 16:32-16:34, 16:42, 16:44-16:45, 16:47, 16:49, 16:51, 16:54-16:56, 16:59Q-16:61, 16:63N, 16:67, 16:69, 16:71-16:73	
44	115 bp 215 bp 230 bp	430 bp	*16:30 *16:03 *16:46	*15:37:02, 15:57, 15:104:02- 15:104:03

Product Insert

101.126-12 – including *Taq* polymerase, IFU-01 101.126-12u – without *Taq* polymerase, IFU-02 Visit <u>www.caredx.com</u> for "Instructions for Use" (IFU)

Lot No.:	2R0	Lot	-specific information	
5	220 bp 250 bp	515 bp	*16:04:01-16:04:02, 16:18 *16:41N	*15:21
6	200 bp 280 bp	430 bp	*16:05:01-16:05:02, 16:07, 16:66 *16:35	*15:10, 15:21
7	160 bp	515 bp	*16:07	
84	110 bp 175 bp 205 bp 250 bp	430 bp	*16:08 *16:14 *16:26 *16:41N	*15:172, 15:192
9	140 bp	430 bp	*16:09:01-16:10:02, 16:33, 16:36-16:37, 16:58, 16:66	*15:01:01:01-15:01:21, 15:01:23- 15:02:09, 15:02:11-15:06:04, 15:08, 15:10, 15:12-15:27, 15:29-15:33, 15:35-15:47, 15:49-15:58, 15:60- 15:68, 15:70-15:87, 15:89-15:95, 15:97-15:114, 15:116-15:129N, 15:131-15:142, 15:144-15:197, 15:199-15:209N
104	215 bp 115 bp	430 bp	*16:40 *16:09:01-16:10:02, 16:33, 16:36-16:37, 16:58, 16:66	*11:01:03, 11:01:10-11:01:11, 11:04:07, 11:08:03, 11:19:02, 11:42:02, 12:01:01:01-12:01:01:11, 12:01:03-12:02:03, 12:02:05-12:10, 12:12-12:15, 12:16:02-12:20, 12:23-12:37, 12:39:01-12:42, 12:44-12:48, 12:51-12:52, 12:54- 12:56, 12:58-12:65, 12:67-12:72N, 12:74N-12:75, 12:77-12:78, 12:80- 12:87, 12:89-12:98N, 13:02:02, 13:42:02, 13:77, 13:163, 13:181, 13:289N, 15:50N, 15:80N, DRB5*01:34-01:35, DRB5*01:41
11	170 bp 210 bp	430 bp	*16:21N *16:11, 16:25	,
12	215 bp 240 bp	515 bp	*16:12, 16:17 *16:22	DRB5*01:20, DRB5*01:47, DRB5*01:64, DRB5*02:08, DRB5*02:12, DRB5*02:25N
13 ⁴	120 bp 165 bp 215 bp	430 bp	*16:19 *16:13N, 16:14 *16:40	
14 ⁴	85 bp	430 bp	*16:16, 16:27	*11:01:03, 11:01:10-11:01:11, 11:04:07, 11:08:03, 11:19:02, 11:42:02, 12:04, DRB5*01:13, DRB5*01:41
	110 bp 170 bp 240 bp		*16:36-16:37 *16:21N *16:22	DRB5*01:20, DRB5*01:47, DRB5*01:64, DRB5*02:08, DRB5*02:12, DRB5*02:25N
15⁴	80 bp	430 bp	*16:15, 16:23, 16:33-16:34, 16:36,	*01:23, 01:111, 04:53:01, 04:99, 11:04:07, 11:42:02, 12:01:01:01- 12:01:01:11, 12:01:03-12:02:03,

Product Insert

101.126-12 – including *Taq* polymerase, IFU-01 101.126-12u – without *Taq* polymerase, IFU-02 Visit <u>www.caredx.com</u> for "Instructions for Use" (IFU)

Lot No.: 2R0	Lot	t-specific information	
		16:38:01-16:38:02,	12:02:05-12:06, 12:08-12:15,
		16:58, 16:66	12:17-12:21, 12:23-12:38, 12:41-
			12:48, 12:50-12:65, 12:67-12:72N,
			12:74N-12:95, 12:97-12:98N,
			13:42:02, 13:77, 13:163, 13:181,
			DRB5*01:31, DRB5*01:44,
			DRB5*02:08, DRB5*02:12,
			DRB5*02:26N
16 ⁶ -	-	Negative Control	

¹Alleles are assigned by the presence of specific PCR product(s). However, the sizes of the specific PCR products may be helpful in the interpretation of DRB1*16 SSP typings.

When the primers in a primer mix can give rise to HLA-specific PCR products of more than one length this is indicated if the size difference is more than 20 base pairs. Size differences of 20 base pairs or less are not given. For high resolution SSP kits, the alleles listed are specified according to amplicon length. Nonspecific amplifications, i.e. a ladder or a smear of bands, may sometimes be seen. GC-rich primers have a higher tendency of giving rise to nonspecific amplifications than other primers.

PCR fragments longer than the control bands may sometimes be observed. Such bands should be disregarded and do not influence the interpretation of the SSP typings.

PCR fragments migrating faster than the control bands, but slower than a 400 bp fragment may be seen in some gel read-outs. Such bands can be disregarded and do not influence the interpretation of the SSP typings. Some primers may give rise to primer oligomer artifacts. Sometimes this phenomenon is an inherit feature of the primer pair(s) of a primer mix. More often it is due to other factors such as too low amount of DNA in the PCR reactions, taking too long time in setting up the PCR reactions, working at elevated room temperature or using thermal cyclers that are not pre-heated.


²The internal positive control primer pairs amplify segments of the human growth hormone gene. The internal positive control bands are 430 or 515 base pairs respectively, well distribution as outlined in the table. Well number 1 contains the longer, 515 bp, internal positive control band. The well distribution of the internal controls can help in orientation of the kit on gel photo, as well as allow for kit identification. In the presence of a specific amplification the intensity of the control band often decreases.

³For several DRB1 alleles 1st and/or 3rd exon(s) and beyond, as well as intron nucleotide sequences, are not available. In these instances it is not known whether some of the primers of the SSP sets are completely matched with the target sequences or not. Assumption is made that unknown sequences in these regions are conserved within allelic groups.

⁴HLA-specific PCR products shorter than 125 base pairs have a lower intensity and are less sharp than longer PCR products.

⁵Primer mix 3 may have a tendency to giving rise to primer oligomer formation.

⁶Primer mix 16 contains a negative control, which will amplify the majority of HLA amplicons as well as the amplicons generated by the control primer pairs matching the human growth hormone gene. HLA-specific PCR product sizes range from 75 to 200 base pairs and the PCR product generated by the HGH positive control primer pair is 200 base pairs.



Product Insert

101.126-12 – including *Taq* polymerase, IFU-01 101.126-12u – without *Taq* polymerase, IFU-02 Visit <u>www.caredx.com</u> for "Instructions for Use" (IFU)

Lot No.: 2R0

Lot-specific information PRIMER SPECIFICATION

Well No.	1	2	3	4	5	6	7	8	9	10	11	12
Length of spec.	260	200	210	115	220	200	160	110	140	115	170	215
PCR product				215	250	280		175	215		210	240
				230				205				
								250				
Length of int.	515	515	430	430	515	430	515	430	430	430	430	515
pos. control ¹												
5'-primer(s) ²	13(126)	13(126)	13(126)	13(126)	13(126)	13(126)	27(167)	13(126)	13(126)	47(227)	14(127)	6(103)
	5' -Agg 3'	^{5'} -Agg ^{3'}	^{5'} -Agg ^{3'}	5' -Agg 3'	^{5'} -Agg ^{3'}	5' -Agg 3'	5' -CCC 3'	^{5'} -Agg ^{3'}	^{5'} -Agg ^{3'}	^{5'} -gTT ^{3'}	^{5'} -ggA ^{3'}	5' -CAT 3
											17(136)	13(125)
											^{5'} -ATg ^{3'}	^{5'} -gAA ³
											29(173)	16(133)
											^{5'} Ag ^{3'}	^{5'} -gTA ^{3'}
3'-primer(s) ³	86(344)	67(286)	67(286)	38(200)	74(307)	67(286)	67(286)	37(197)	47(227)	72(303)	72(303)	72(303)
• • • •		^{5'} -gAg ^{3'}										
	86(344)		67(286)	72(301)	83(336)	67(286)	67(286)	57(258)	72(301)			
	5' -CAC 3'						^{5'} -gAT ^{3'}					
				77(317)		93(364)		68(289)				
				5' -AAT 3'		5' -CCA 3'		5' -CAC 3'				
								83(336)				
								5" -CCT 3"				
Well No.	1	2	3	4	5	6	7	8	9	10	11	12

Well No.	13	14	15
Length of spec.	120	85	80
PCR product	165	110	
	215	170	
		240	
Length of int.	430	430	430
pos. control ¹			
5'-primer(s) ²	13(126)	6(103)	
	^{5'} -Agg ^{3'}	5' -CAT 3'	5' -CgC 3'
		29(173)	
		^{5'} Ag ^{3'}	
		50(236)	
		5' -ggC 3'	
		58(261)	
		^{5'} -gAg ^{3'}	
3'-primer(s) ³	39(203)	72(303)	86(344)
	5' -AgT 3'	5' -gCg 3'	5' -CCA 3'
	52(241)		
	5' -CTA 3'		
	57(258)		
	5' -gCT 3'		
	72(301)		
	5' -gCC 3'		
Well No.	13	14	15

¹The internal positive control primer pairs amplify segments of the human growth hormone gene. The internal positive control bands are 430 or 515 base pairs respectively, well distribution as outlined in the table. Well number 1 contains the longer, 515 bp, internal positive control band. The well distribution of the internal controls can help in orientation of the kit on gel photo, as well as allow



Product Insert

101.126-12 – including *Taq* polymerase, IFU-01 101.126-12u – without *Taq* polymerase, IFU-02

Visit <u>www.caredx.com</u> for "Instructions for Use" (IFU)

Lot No.: 2R0

Lot-specific information

for kit identification. In the presence of a specific amplification the intensity of the control band often decreases.

²The nucleotide position matching the specificity-determining 3'-end of the primer is given. Nucleotide numbering as on the <u>www.ebi.ac.uk/imgt/hla</u> web site. The sequence of the 3 terminal nucleotides of the primer is given.

³The nucleotide position matching the specificity-determining 3'-end of the primer is given in the antisense direction. Nucleotide numbering as on the <u>www.ebi.ac.uk/imgt/hla</u> web site. The sequence of the 3 terminal nucleotides of the primer is given.



101.126-12 – including *Taq* polymerase, IFU-01 101.126-12u – without *Taq* polymerase, IFU-02

Visit <u>www.caredx.com</u> for "Instructions for Use" (IFU)

Lot No.: 2R0

Lot-specific information

CELL LINE VALIDATION SHEET																			
DRB1*16 SSP subtyping kit ²																			
			Well 1 2 3 4 5 6 7 8 9 10 11 12 13 14 15																
					1	2	3	4	5	6	7	8	9	10	11	12	13	14	15
					-	N	ю	4	2	9	7	ø	6	0	~	2	e	4	5
				0	80	8 8	300	80	õ	300	80	õ	80	301	301	301	õ	<u></u>	301
				Prod. No.	24	24	24;	24	24	24;	24;	24	24	24	24	24	24	24	24
				Pro	202243001	202243002	202243003	202243004	202243005	202243006	202243007	202243008	202243009	202243010	202243011	202243012	202243013	202243014	20224301
	IHWC cell line ¹		DRB1																
1	9001	SA	*01:01		-	-	-	-	-	-	-	-	-	-	-	-	-	-	-
2	9280	LK707	*15:02	*04:05	+	-	-	-	-	-	-	-	+	-	-	-	-	-	-
3	9011	E4181324	*15:02		+	-	-	-	-	-	-	-	+	-	-	-	-	-	-
4		GU373	*03:01		-	-	-	-	-	-	-	-	-	-	-	-	-	-	-
5		KAS011	*16:01		+	-	+	-	-	-	-	-	-	-	-	-	-	-	-
6	9353		*04:07	*08:03	-	-	-	-	-	-	-	-	-	-	-	-	-	-	-
7	9020		*03:01		-	-	-	-	-	-	-	-	-	-	-	-	-	-	-
8	9025 9026		*04:01		-	-	-	-	-	-	-	-	-	-	-	-	-	-	-
9 10	9026 9107		*04:02		-	•	-	•	•	-	•	-	-	•	-	•	•	•	-
11		PITOUT	*07:01		-	-	-	-	-	-	-	-	-	-	-	-	-	-	-
12	9052		*07:01		-	-	-	-	-	-	-	-	-	-	-	-	-	-	-
13		JESTHOM	*01:01		-	-	-	-	-	-	-	-	-	-	-	-	-	-	-
14		OLGA	*08:02		-	-	-	-	-	-	-	-	-	-	-	-	-	-	-
15	9075	DKB	*09:01		-	-	-	-	-	-	-	-	-	-	-	-	-	-	-
16	9037	SWEIG007	*11:01		-	-	-	-	-	-	-	-	-	-	-	-	-	-	-
17	9282	CTM3953540	*03:01	*13:01	-	-	-	-	-	-	-	-	-	-	-	-	-	-	-
18	9257	32367	*09:01	*11:01	-	-	-	-	-	-	-	-	-	-	-	-	-	-	-
19		BM16	*12:01		-	-	-	-	-	-	-	-	-	+	-	-	-	-	+
20		SLE005	*13:02		-	-	-	-	-	-	-	-	-	-	-	-	-	-	-
21		AMALA	*14:02		-	-	-	-	-	-	-	-	-	-	-	-	-	-	-
22		KOSE	*13:02	*14:01	-	-	-	-	-	-	-	-	-	-	-	-	-	-	-
23 24	9124		*08:03	*14:14	-	-	-	-	-	-	-	-	-	-	-	-	-	-	-
24	9035	JBUSH	*11:01 *07:01		-	•	-	•	•	-	•		-	•	-	•	•	•	-
26		WT49	*03:01		-	-	-	-	-	-	-	-	-	-	-	-	-	-	-
27		CH1007	*04:05	*10:01	-	-	-	-	-	-	-	-	-	-	-	-	-	-	-
28		BEL5GB	*04:16	*07:01	-	-	-	-	-	-	-	-	-	-	-	-	-	-	-
29	9050		*07:01		-	-	-	-	-	-	-	-	-	-	-	-	-	-	-
30	9021		*03:02		-	-	-	-	-	-	-	-	-	-	-	-	-	-	-
31	9019	DUCAF	*03:01		-	-	-	-	-	-	-	-	-	-	-	-	-	-	-
32	9297		*13:03		-	-	-	-	-	-	-	-	-	-	-	-	-	-	-
33		MT14B	*04:04		-	-	-	-	-	-	-	-	-	-	-	-	-	-	-
34	9104		*11:01		-	-	-	-	-	-	-	-	-	-	-	-	-	-	-
35		SSTO	*04:03	***	-	-	-	-	-	-	-	-	-	-	-	-	-	-	-
36		KT17	*04:03	*04:06	-	-	-	-	-	-	-	-	-	-	-	-	-	-	-
37		HHKB	*13:01		-	-	-	-	-	-	-	-	-	-	-	-	-	-	-
38 39	9099 9315		*14:02 *03:01	*04:01	-	-	•	-	-	-	-	-	-	-	-	-	-	-	-
39 40		WHONP199	*03:01	*09:01	-	-	-	-	-	-	-	-	-	-	-	-	-	-	-
40		H0301	*13:02	00.01	-	-	-	-	-	-	-	-	-	-	-	-	-	-	-
42		TAB089	*08:03		-	-	-	-	-	-	-	-	-	-	-	-	-	-	-
43		T7526	*09:01		-	-	-	-	-	-	-	-	-	-	-	-	-	-	-
44	9057		*14:01		-	-	-	-	-	-	-	-	-	-	-	-	-	-	-
45		SHJO	*07:01		-	-	-	-	-	-	-	-	-	-	-	-	-	•	-
46		SCHU	*15:01		-	-	-	-	-	-	-	-	+	-	-	-	-	-	-
47		TUBO	*11:04	*12:01	-	-	-	-	-	-	-	-	-	+	-	-	-	-	+
48	9303	TER-ND	*01:03		-	-	-	-	-	-	-	-	-	-	-	-	-	-	-



For *In Vitro* Diagnostic Use MA123 v02 SSP PI Template Date: September 2022, Rev. No: 00

Product Insert

101.126-12 – including *Taq* polymerase, IFU-01 101.126-12u – without *Taq* polymerase, IFU-02 Visit <u>www.caredx.com</u> for "Instructions for Use" (IFU)

Lot No.: **2R0**

Lot-specific information

¹The provided cell line HLA specificities are retrieved from the <u>http://www.ihwg.org/hla</u> web site. The specificity of an individual cell line may thus be subject to change.

²The specificity of each primer solution in the kit has been tested against 48 well characterized cell line DNAs and where applicable, additional cell line DNAs.

No DNAs carrying the alleles to be amplified by primer solutions 4, 6 to 8 and 11 to 14 were available. The specificities of the primers in primer solutions 4, 6, 8 and 14 were tested by separately adding one or two additional 5'-primers, and one additional 3'-primer accordingly. In primer solution 13 it was only possible to test the 5'-primer, the 3'-primers were not possible to be tested. In primer solution 7, 11 and 12 it was only possible to test the 3'-primers, the 5'-primers were not possible to be tested. In primer solution 14, three 5'-primers were not possible to be tested. In primer solution 14, three 5'-primers were not possible to be tested.



LERUP SSP^{*}

DRB1*16

Product Insert

101.126-12 – including *Taq* **polymerase**, IFU-01 **101.126-12u – without** *Taq* **polymerase**, IFU-02 Visit <u>www.caredx.com</u> for "Instructions for Use" (IFU)

Lot No.: **2R0**

Lot-specific information

ADDRESSES:

Manufacturer: CareDx AB, Franzengatan 5, SE-112 51 Stockholm, Sweden. Tel: +46-8-508 939 00 Fax: +46-8-717 88 18 E-mail: orders-se@caredx.com Web page: www.caredx.com

CareDx Lab Solutions Inc., 901 S. Bolmar St., Suite R, West Chester, PA 19382 *Tel:* 1-877-653-78171 *Fax:* 610-344-7989 *E-mail:* orders-us@caredx.com *Web page:* www.caredx.com

For information on CareDx distributors worldwide, contact CareDx AB.

